



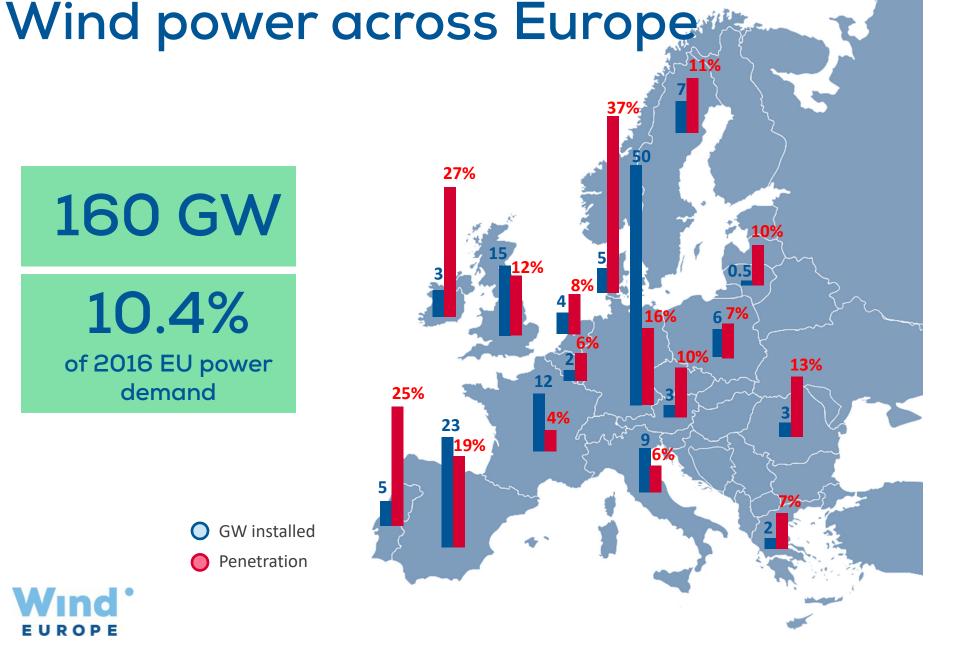
160 GW

10.4% of 2016 EU power demand

GW installed

Penetration





## Daily wind power numbers



7 October 2017

19\_9% of European electricity demand was met by wind energy

#### Wind power share and generation in each country's demand

1. Denmark: 57% = 47 GWh

2. Germany: 51% = 631 GWh

3. Romania: 33% = 54 GWh

4. Ireland: 30% = 27 GWh

5. Portugal: 29% = 35 GWh

6. United Kingdom: 27% = 193 GWh

7. Austria: 22% = 33 GWh

8. Greece: 21% = 23 GWh

9. Netherlands: 20% = 58 GWh

10. Spain: 18% = 113 GWh



### **Economic contribution**

• 330,000 jobs

• €72bn 2015 turnover

• €8bn exported in 2015

• €27.5bn invested in 2016





## Revamping regions

83 million EU residents live in a lagging region



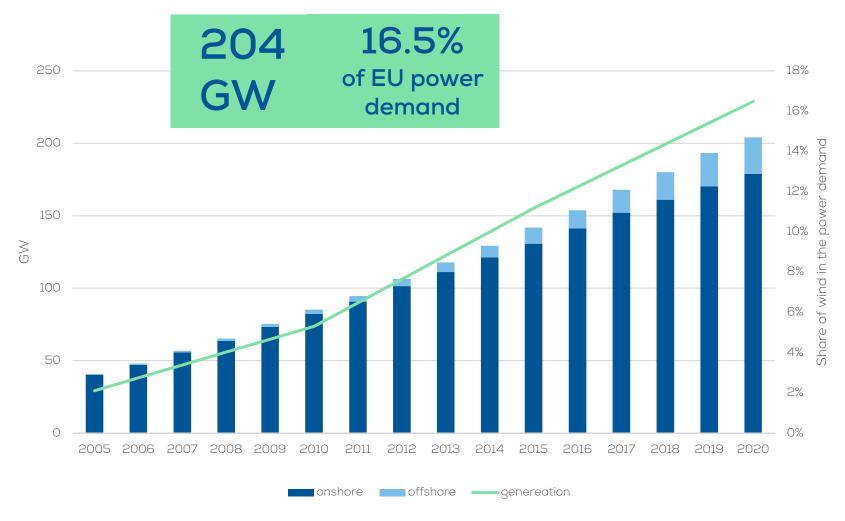


## **Community benefits**





### The road to 2020

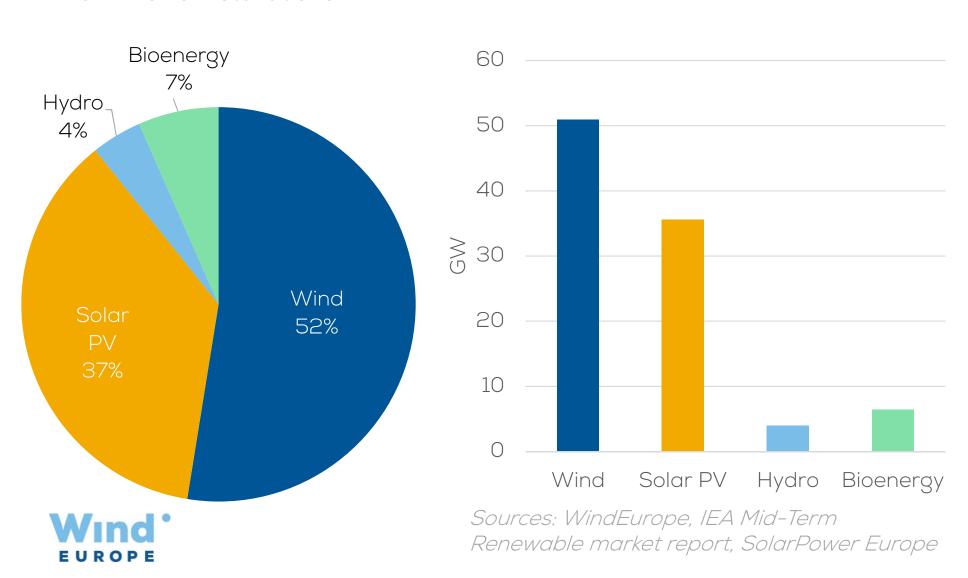




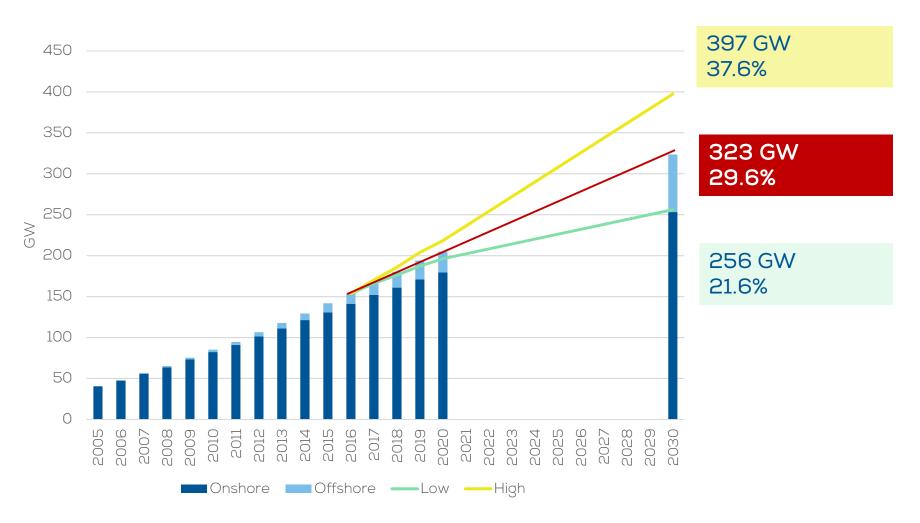
#### Wind and other RES in the EU

Central scenario

2017-2020 installations



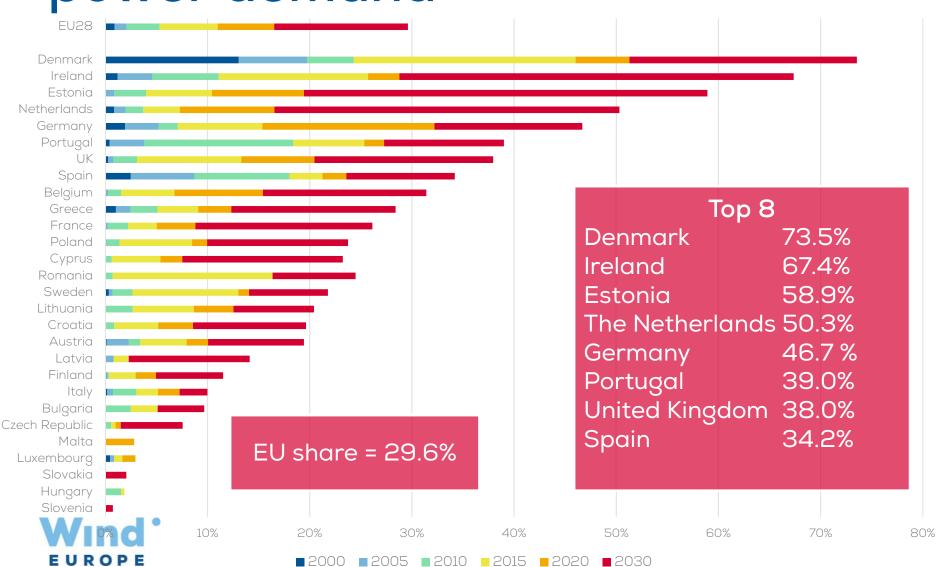
#### Cumulative installations by 2030





# Share of wind in the EU's power demand

2030



## 323 GW by 2030 =

- EU power demand: 10.4% **29.6%**
- Avoided fossil fuel imports: €5bn ==> €13.2bn
- Avoided CO2 emissions: 166 MT 382 Mt
- Jobs: 330.000 ===> 569.000

All this generates €239bn of investments



## 5 CEP priorities

- Priority dispatch for existing RES
- 3 years visibility for renewables support
- Clear and ambitious National Energy and Climate Action Plans
- Clear design rules for RES support mechanisms including technology specific tenders
- Clear rules for Guarantees of Origin to help corporate PPAs







& EXHIBITION
2017 28-30 NOVEMBER

windeurope.org/confex2017



Giles Dickson CEO, WindEurope

Wind' EUROPE

windeurope.org











WindEurope, Rue d'Arlon 80 1040 Brussels, Belgium