

Unlocking the Potential of Offshore Wind in Ireland

Dr. David Connolly CEO, IWEA 24<sup>th</sup> September 2019







#### **IWEA Represents ~90% of Wind Energy in Ireland**

#### Members across existing assets, development & supply chain for onshore & offshore:

- Wind farm developers
- Asset owners
- Supply Chain:
  - Turbine manufacturers
  - Construction companies
  - Supply companies
  - Accountants
  - Insurance
  - Consultancy
  - Legal firms
  - Banks





### 2030: A Game Changer

REQUIRES AT LEAST 3.5 GW OF OFFSHORE WIND ENERGY BY 2030

#### Government pledges to generate 70% of electricity from renewable sources by 2030

Updated / Monday, 25 Mar 2019 14:17















N	ID	Р

Uptake to meet 2030 targets

			NDP	(Based on MACC analysis)	
		Technology	2030	2025	2030
Electricity 🖔		Total RES in Generation mix <sup>4</sup> , %	55	52	70
	\$	<ul> <li>Onshore wind, GW</li> </ul>	~7	~6.5	~8.2
		<ul> <li>Offshore wind, GW</li> </ul>	1.8	~1.0	~3.5
		<ul> <li>Solar PV_GW</li> </ul>	1.5	~n 2	~0.4

## How Can We Work Together to Deliver the Benefits of Offshore Wind in Ireland?



**Huge Potential** 



Rapidly Falling Prices





#### Irish Market Overview: DRAFT





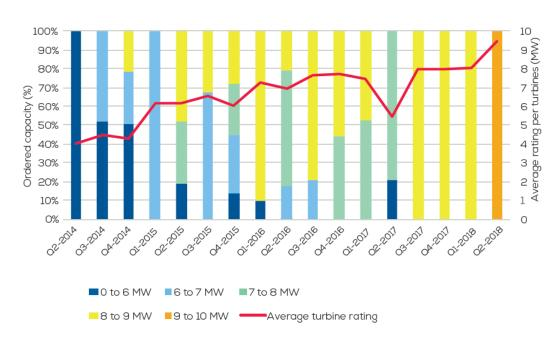
#### Final Report will launch at IWEA Autumn Conference

Wind Farm	Capacity (MW)	Developer	Foundation	Stage
Arklow Bank 2	520	SSE Renewables	Fixed	Consented
Codling Wind Park	1100	Fred Olsen, Hazel Shore	Fixed	Consented
Oriel	330	Oriel, Parkwind, ESB	Fixed	In planning system
Codling Wind Park Extension	1000	Fred Olsen, Hazel Shore	Fixed	In planning system
Dublin Array	600	Innogy, Saorgus	Fixed	In planning system
Skerd Rocks	400	Fuinneamh Sceirde Teoranta	Fixed	In planning system
Braymore Point	800	SSE Renewables	Fixed	In development
Celtic Sea Array	800	SSE Renewables	Fixed/ Floating	In development
Clogherhead	500	ESB, Parkwind	Fixed	In development
Cooley Point	500	ESB	Fixed	In development
Helvick Head	1000	Energia	Fixed	In development
Kilmichael Point	500	ESB	Fixed	In development
NISA	750	Statkraft	Fixed	In development
Inis Ealga	400	DP Energy	Floating	In development
Unnamed project, tbc	1000	Energia	Fixed	In development
Floating Power Plant A/S	224	DP Energy	Floating	In development
Block 30 (Off Shore Wind)	600	Lightfield Limited	Floating	In development

#### Offshore Turbine Technology Rapidly Improving

#### >8 MW Available Today

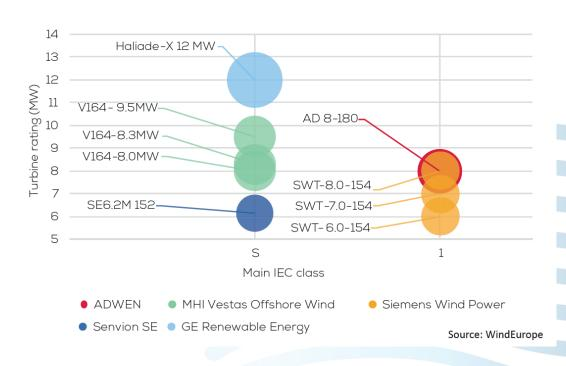
#### FIGURE 26 Ordered offshore wind turbine power ratings in Europe



Source: WindEurope

#### 12 MW Available Soon

#### FIGURE 29 6 MW+ offshore turbines currently available in Europe (size of the bubble represents the rotor diameter)

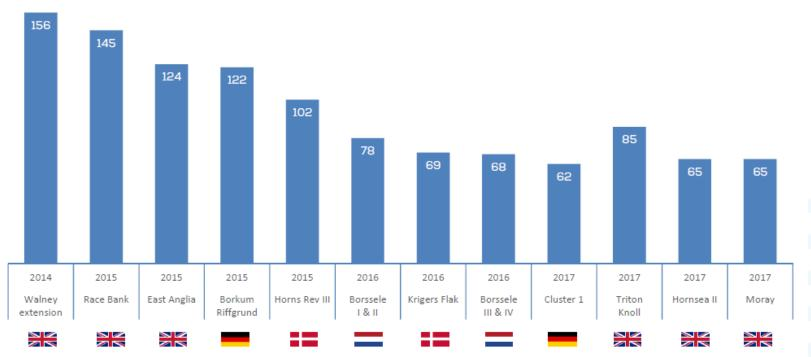




#### Prices Dropping in Other Auctions

#### Levelised revenue of electricity, incl. transmission costs

EUR/MWh1, 2016-prices







# Offshore Wind Prices Falling Rapidly once Industry is Established



# Government Wants to see 'Legacy' projects soon and 'Enduring' after that

#### **Legacy Projects – Vital for 2025**

Transition Protocol for Consenting by Q4 2019

Grid Offer by Q2 2020, must accept by Q4 2021, Developer Led

RESS by Q2 2021

#### **Enduring Projects – Vital for 2030**

Consenting Regime by Q4 2020 (final step is NMPF)

RESS in Q3 2022 & in Q3 2024

Grid Offer +8 Months, EirGrid Led





## Supply Chain is Critical

- Competing on a global market
- Vital that Ireland gets started as soon as possible to attract the supply chain
- A top priority for IWEA to kickstart the industry
  - Engaging with Irish ports to ensure they are ready
  - Work underway by IWEA on the supply chain to identify:
    - Needs
    - Opportunities
    - Gaps
    - Policies required











Unlocking the Potential of Offshore Wind in Ireland

Dr. David Connolly CEO, IWEA 24<sup>th</sup> September 2019





